



Since 1961, Wellborn Cabinet, Inc. has been manufacturing quality kitchen and bath cabinetry in Ashland, Alabama. It all began in a small cabinet shop to build cabinets for the local markets. Since that time, Wellborn has become a state of the art manufacturing facility of over 1.8 million square feet that combines some of the most advanced technology systems in the industry with over 58 years of acquired knowledge in high quality cabinetry craftsmanship.



We use traditional and modern techniques to create your cabinetry. Your cabinets will have their own unique tone, color and texture that look good and also stand up to the demands of everyday life.

Directory

Design Inspirations
Wood Door Collection
Door Styling
Finishes
Finish Techniques
Construction
Medium Density Fiberboard (MDF) Door Collection
,
Door Styling
Finishes
Construction
Decorative Laminate Veneer Door Collections
Door Styling50-52
Brilliant Door Collection51
Regal Door Collection 52
Colors
Designer Laminate Colors
Heavy Textured Melamine Colors
Embossed Melamine Colors
Construction
Metal Door Collection
Door Styling
Profile Finishes
Insert Options
Options
Decorative Doors
Handcrafted Quality
Details Add Function
Mouldings and Embellishments
Hoods, Islands and Wainscot
Smart Design
Illuminate Your Space
You Draw It 86-87
Cabinet Interiors
Drawers
The Beauty of Door Materials
Wellborn Media
Our Commitment to the Environment

\bigcirc Ur \bigvee ision

The Wellborn Family will be the most valued provider of permanent home cabinetry designed for a lifetime of gracious living.



The entire Wellborn family and their employees take great pride in producing quality products. Our Quality Control Team includes over 100 employees dedicated to ensuring the quality of your cabinetry. Our certified inspectors man over 30 quality checkpoints throughout the facility.











Clean lines and crisp edges are what define Aspire Cabinetry, the new Full Access Frameless line by Wellborn Cabinet, Inc.

As you browse the beautiful images in this catalog, you will soon begin to imagine how your new Aspire Cabinetry will be the desire of everyone who visits your home.





Vista





Ì

Cabinets:

Arcadia

Regal Door Collection Tusk Alder

Island:

Arcadia

Regal Door Collection Platinum Alder

Utility Cabinet:



Metal Door Collection Natural Aluminum with Clear Glass





Wall/Base Cabinets:

Midtown

Brilliant Door Collection Matte Ebony

Utility Cabinet:

Arcadia

Regal Door Collection Smokey Walnut

Island:

Midtown Brilliant Door Collection

Brilliant Door Collection High Gloss Super White







Wall Cabinets/Peninsula:

Arcadia Regal Door Collection Cotton Pine

Base Cabinets:

Midtown

Brilliant Door Collection Matte Stone

Wall/Utility Cabinets:

Midtown Brilliant Door Collection Matte Ebony





 $\bigcirc \not >$





Bel-Air Regal Door Collection Husk Alder



Cabinets: MDF Door Collection Glacier



Island:

Arcadia Regal Door Collection Smokey Walnut





Midtown Brilliant Door Collection Matte Ebony

Arcadia

Regal Door Collection Biscotti Cherry





Vanity Cabinet:

Bel-Air

Regal Door Collection Cotton Pine





Wall Cabinets:



Regal Door Collection Husk Alder

Base Cabinets:

Arcadia

Regal Door Collection Sorrel Alder

Pocket Door Cabinet:

Modesto Wood Door Collection

Wood Door Collection Maple, Espresso

Island: Midtown Brilliant Door Collection Bronzed Leather

17






Midtown Brilliant Door Collection Wall Cabinets: High Gloss Super White

Base Cabinets: High Gloss Moonlight

Island/Utility Cabinets: High Gloss Poppy Red



Melrose

Wood Door Collection Mint

Bel-Air

Regal Door Collection Cotton Pine



Midtown Brilliant Door Collection High Gloss Gold, High Gloss Ebony Bookcases:

Bel-Air

Regal Door Collection Smokey Walnut


-resno

Metal Door Collection Clear Glass Insert





Calena Square Wood Door Collection Maple Bleu, Oyster White





Midtown

Brilliant Door Collection Matte Ebony

Island and Wall Cabinets:

Bel-Air

Regal Door Collection Barnwood Oak



Base Cabinets and Island: Wood Door Collection Cherry Medium

Wall Cabinets: Sterling Metal Door Collection with Reeded Glass

Melrose Wood Door Collection Maple, Onyx


















Wood Door Collection Maple, Willow












Henlow Square Wood Door Collection Maple, Ginger















Amelia Maple Aqua SDF Standard MPL





Bedford Arch Cherry Natural SDF Standard CHY+MPL+OAK+HKY



Hickory Natural CDF Option CHY+MPL+OAK+HKY



Bridgeport Maple Olive CDF Standard CHY+MPL+OAK+HKY



Bristol Oak Ginger SDF Standard CHY+CCH+MPL+CMP+OAK+HKY

Drawer Front Options: SDF = Slab Drawer Front CDF = Classic Drawer Front HGDF = Horizontal Grain Drawer Front





Antigua Maple Olive SDF Standard CHY•MPL•OAK•HKY



Antigua Maple Glacier CDF Option CHY•MPL•OAK•HKY



Barcelona Oak Medium HGDF Standard OAK



Bedford Square Oak Natural SDF Standard CHY+MPL+OAK+HKY



Bedford Square Oak Glacier Java CDF Option CHY•MPL•OAK•HKY



Bridgeport Maple Gray Mist SDF Option CHY+MPL+OAK+HKY



Door Material Options: CHY = Cherry CCH = Character Cherry MPL = Maple

CHY+CCH+MPL+CMP+OAK+HKY

Bristol Hickory Tensile

CDF Option



Charleston Cherry Blush SDF Option CHY+MPL+OAK+HKY

Door Material Options: CMP = Character Maple OAK = Oak HKY = Hickory



Charleston Maple Aqua CDF Standard CHY+MPL+OAK+HKY

Wood Door Collection



Chelsea Maple Dove SDF Option CHY+MPL+OAK+HKY



Chelsea Cherry Natural CDF Standard CHY+MPL+OAK+HKY



Cortland Oak Light SDF Standard CHY+CCH+MPL+CMP+OAK+HKY



Cortland Maple Willow Java CDF Option CHY+CCH+MPL+CMP+OAK+HKY



Davenport Arch Maple Gray Mist SDF Standard CHY+MPL+OAK+HKY



Harbour Maple Sandstone Slate CDF Option CHY+MPL+OAK+HKY



Hawthorne Cherry Garnet Java CDF Standard CHY+MPL



Davenport Arch Maple Sandstone CDF Option CHY+MPL+OAK+HKY



Davenport Square Maple Oatmeal Slate SDF Standard CHY+MPL+OAK+HKY



Davenport Square Maple Glacier Pewter **CDF** Option CHY+MPL+OAK+HKY



Galena Square Maple Glacier SDF Standard CHY+MPL+OAK+HKY



Galena Square Maple Olive CDF Option CHY+MPL+OAK+HKY



Henlow Square Maple Shadow CDF Option CHY+MPL+OAK+HKY



Lexington Maple Natural SDF Standard CHY+MPL+OAK+HKY



Geneva Oak Natural SDF Option CHY+MPL+OAK



Geneva Cherry Dark CDF Standard CHY+MPL+OAK

HGDF = Horizontal Grain Drawer Front

Drawer Front Options:

SDF = Slab Drawer Front

CDF = Classic Drawer Front



Hanover Character Maple Oatmeal SDF Standard CHY+CCH+MPL+CMP+OAK+HKY

Door Material Options: CHY = Cherry CCH = Character Cherry MPL = Maple



Hanover Maple Glacier Java CDF Option CHY+CCH+MPL+CMP+OAK+HKY

Door Material Options: CMP = Character Maple OAK = Oak HKY = Hickory



Harbour Maple Mint SDF Standard CHY+MPL+OAK+HKY





Madison Square Character Maple Natural SDF Standard CHY+CCH+MPL+CMP+OAK+HKY

Madison Square Cherry Garnet Charcoal CDF Option CHY+CCH+MPL+CMP+OAK+HKY

34



Henlow Arch Cherry Autumn Spice Charcoal SDF Standard CHY+MPL+OAK+HKY



Henlow Arch Maple Divinity CDF Option CHY+MPL+OAK+HKY



Henlow Square Oak Honey Java SDF Standard CHY+MPL+OAK+HKY



Lexington Maple Light CDF Option CHY+MPL+OAK+HKY



Madison Arch Maple Crème SDF Standard CHY+CCH+MPL+CMP+OAK+HKY



Madison Arch Maple Blush **CDF** Option CHY+CCH+MPL+CMP+OAK+HKY





Door Material Options: CHY = Cherry CCH = Character Cherry MPL = Maple

Melrose

SDF Option

Maple Mink Gray

CHY+MPL+OAK+HKY



Melrose Cherry Shale CDF Standard CHY+MPL+OAK+HKY

Door Material Options: CMP = Character Maple OAK = Oak HKY = Hickory



Messina Maple Glacier SDF Option CHY+MPL+OAK+HKY



Messina Cherry Saffron CDF Standard CHY+MPL+OAK+HKY



Milan Cherry Shale SDF Standard CHY+MPL+OAK



Millbrook Arch Oak Light SDF Standard CHY MPLOAK



Millbrook Arch Cherry Caramel CDF Option CHY+MPL+OAK



Millbrook Square Oak Light SDF Standard CHY MPLOAK





Prairie Cherry Sienna Charcoal CDF Option CHY+MPL+OAK+HKY



Richmond Maple Crème SDF Option CHY+MPL+OAK+HKY



Millbrook Square Cherry Saffron CDF Option CHY•MPL•OAK



Modesto Maple Honey Java SDF Option CHY•MPL•OAK•HKY



Modesto Maple Blush Java CDF Standard CHY•MPL•OAK•HKY



Monterey Maple Divinity SDF Option CHY•MPL



Monterey Maple Drift CDF Standard CHY♦MPI



Savannah Oak Light CDF Standard CHY+MPL+OAK



Seville Arch Maple Bleu SDF Standard CHY+CCH+MPL+CMP+OAK+HKY



Napa Cherry Sienna SDF Option CHY+MPL



Napa Maple Light CDF Standard CHY+MPL

HGDF = Horizontal Grain Drawer Front

Drawer Front Options:

SDF = Slab Drawer Front

CDF = Classic Drawer Front



New Haven Oak Dark SDF Standard CHY+MPL+OAK+HKY

Door Material Options: CHY = Cherry CCH = Character Cherry MPL = Maple



New Haven Maple Bleu Java CDF Option CHY+MPL+OAK+HKY

Door Material Options:

OAK = Oak

HKY = Hickory

CMP = Character Maple



Prairie Maple Sandstone SDF Standard CHY+MPL+OAK+HKY



Sonoma Maple Oatmeal SDF Option CHY+MPL

Sonoma Maple Willow Slate CDF Standard

Drawer Front Options: SDF = Slab Drawer Front CDF = Classic Drawer Front HGDF = Horizontal Grain Drawer Front

CHY+MPL



Richmond Maple Hazelnut CDF Standard CHY•MPL•OAK•HKY



Sandia Cherry Medium SDF Standard CHY+MPL+OAK+HKY



Sandia Maple Natural Slate CDF Option CHY•MPL•OAK•HKY



Seville Arch Character Cherry Saffron CDF Option CHY•CCH•MPL•CMP•OAK•HKY



Seville Square Maple Evergreen Java, Olde World, SDF Standard CHY+CCH+MPL+CMP+OAK+HKY



Seville Square Oak Hazelnut CDF Option CHY+CCH+MPL+CMP+OAK+HKY





Sydney Maple Dove Java, Vintage CDF Standard CHY+MPL



Urban Cherry Saffron SDF Standard CHY+MPL+OAK



Venice Cherry Blush SDF Option CHY+MPL

Door Material Options: CHY = Cherry CCH = Character Cherry MPL = Maple



Venice Maple Honey Java CDF Standard CHY+MPL



Vienna Maple Caramel SDF Option CHY+MPL+OAK+HKY



Vienna Maple Cranberry CDF Standard CHY+MPL+OAK+HKY



Wellington Maple Oyster White SDF Option CHY+MPL+OAK+HKY



Drawer Front Options: SDF = Slab Drawer Front

Door Material Options: CHY = Cherry CCH = Character Cherry MPL = Maple CMP = Character Maple OAK = Oak HKY = Hickory

CDF = Classic Drawer Front

HGDF = Horizontal Grain Drawer Front



Wellington Cherry Saffron CDF Standard CHY+MPL+OAK+HKY





Gauntlet

Stains with Glazes





Natural Slate

Light Charcoal

Natural Java



Ginger Java



Cocoa Java

Sable Charcoal



Drift Pewter









Blush Java



Shadow Charcoal

Evergreen Java

The Finish Techniques may not be displayed in wood species on these pages.



Antique

Olde World



Winslow Oak Light Java SDF Option CHY+MPL+OAK+HKY



Winslow Maple Divinity Java CDF Standard CHY+MPL+OAK+HKY



Stains











Light









All Cherry and Character Cherry door styles are available in color selections which present unique choices for you. This color palette is created with

stained finishes, many of which can be enhanced with a glaze highlight.

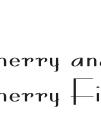
Finish Techniques can also be applied to create a treasured look.

Autumn Spice

Shale

Medium

Vintage







Natural



Dark

Sable



38

Caramel



Suede Charcoal



























Saddle









Shadow















Saffron Slate



Ginger Charcoal



Dark Charcoal



Drift Slate



Saddle Java



Garnet Java



Saffron Java



Nutmeg Java



Autumn Spice Charcoal



Drift Java

Sienna Charcoal



Garnet Charcoal



Blush



Light Slate



Caramel Java



Shale Granite



Gauntlet Charcoal



Blush Charcoal



Shadow Pewter





Maple and Character Maple Finishes Stains

Natural

Caramel

Drift

Suede

Natural Slate

Ginger Charcoal


Cranberry Charcoal

Shale Mocha

All Maple and Character Maple door styles are available in color selections which present unique choices for you. This color palette is created with both stained and painted finishes, many of which can be enhanced with a glaze highlight and Finish Techniques.

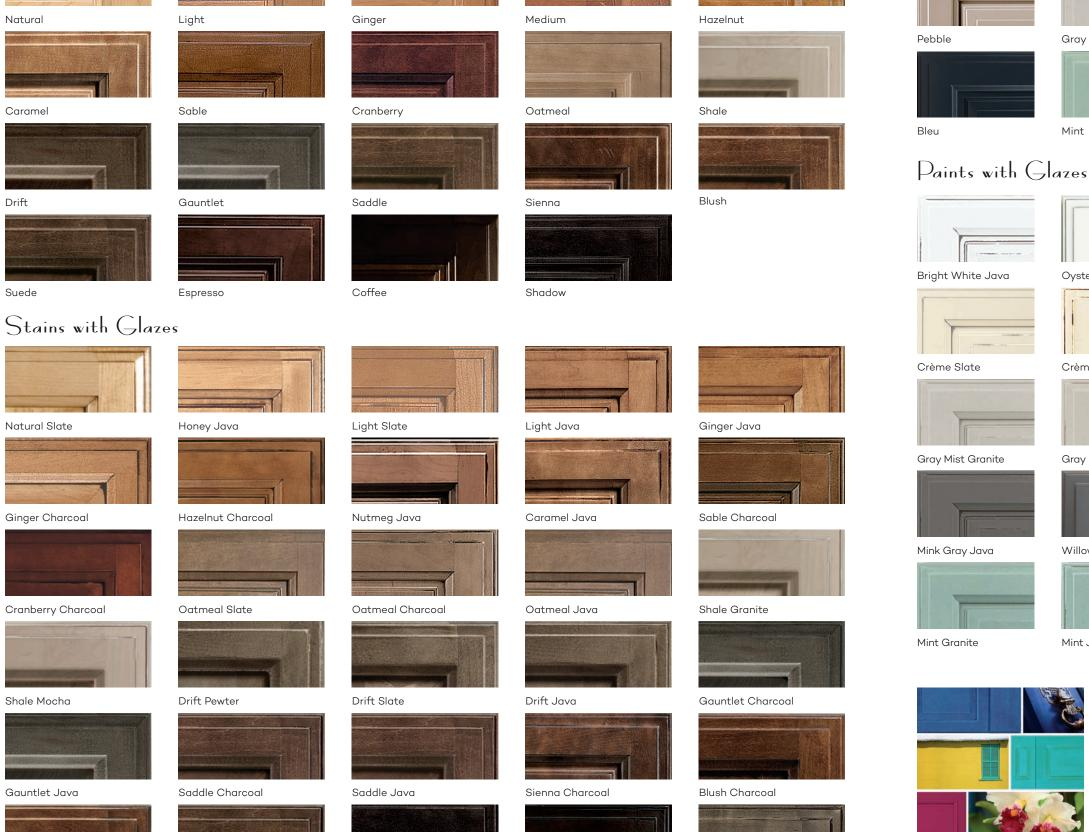
Paints

Bright White









Blush Java

Gauntlet Java



Shadow Pewter

Shadow Charcoal

Evergreen Java

Mint



40



Glacier

Dove



Olive



Divinity



Mink Gray







Midnight**

Glacier Pewter



Crème







Onyx



Sandstone



Aqua



Oyster White Java



Sandstone Pewter



Dove Pewter



Willow Java



Olive Pewter



Dove Slate



Aqua Granite



Olive Mocha



ColorInspire offers a broad selection of colors from the extensive paint programs of Sherwin Williams and Benjamin Moore. Wellborn Cabinet, Inc. also offers glazing and finish technique options for even more uniqueness. We invite you to be yourself, be creative and be inspired. Available on Maple.









Brush Finish

Divinity Java





Mink Gray Granite



Bleu Java

Finish Techniques

The Finish Techniques may not be displayed in wood species on these pages.



Heirloom

Vintage

Antique

Olde World

41

Dove Java

Pebble Pewter

Glacier Java





Aqua Java

Oak Finishes

Light*

Dark

Gauntlet

Espresso

Stains

Natural*

Caramel

Drift

Suede

Wellborn's color palette of stains and paints transforms the beautiful grains of Oak. This color palette is created with both stained and painted finishes, many of which can be enhanced with a glaze highlight and Finish Techniques.

Medium

Cranberry

Sienna

Shadow

Light Java

Paints

Bright White

Pebble

Bleu







Paints with Glazes





Bright White Java







Crème Slate







Mink Gray Java






Mint Java







Forge









Stains with Glazes

Ginger Charcoal

Gauntlet Charcoal

Ginger

Sable

Saddle

Coffee





Evergreen Java

Shadow Pewter

































Shale Mocha

Caramel Java



Blush Java

Suede Charcoal



Saddle Charcoal

Hazelnut

Shale

Blush

Ginger Java

Cocoa Java

Drift Pewter

















Glacier



Dove



Olive



Divinity



Mink Gray



Midnight**



Crème





Onyx



Sandstone



Aqua



Oyster White Java

Sandstone Pewter



Dove Pewter



Willow Java



Olive Pewter





Sandstone Slate



Dove Slate



Aqua Granite





Glacier Java



Pebble Pewter



Dove Java



Aqua Java



Divinity Java







Mink Gray Granite



Bleu Java

Finish Techniques

The Finish Techniques may not be displayed in wood species on these pages.









Heirloom

Vintage

Antique

Olde World

Hickory Finishes

Wellborn offers a color palette of stains and painted finishes in Hickory that complements many design styles. Many of the stains and painted finishes

Paints	
--------	--

Hickory Hinishes		complements many design styles. Many of the stains and painted finishes can be enhanced with a glaze highlight and Finish Techniques.					
Stains							
			and the		Bright White	Oyster White	
Natural	Light	Ginger	Medium	Hazelnut	Pebble	Gray Mist	
Caramel	Dark	Sable	Cranberry	Shale			
		MINING I		and the second states of the s	Bleu	Mint	
					Paints with C	azes	
Drift	Gauntlet	Saddle	Sienna	Blush		1 the	
			SNY HIGH CE OF COMMUNICATION				
Suede	Espresso	Coffee	Shadow		Bright White Java	Oyster White Granite	
Stains with Glaz							
					Crème Slate	Crème Mocha	
Natural Slate	Honey Java	Light Slate	Light Java	Ginger Java	1. 1		
					Gray Mist Granite	Gray Mist Java	
Ginger Charcoal	Hazelnut Charcoal	Nutmeg Java	Caramel Java	Cocoa Java	and the second		
					Mink Gray Java	Willow Slate	
Sable Charcoal	Cranberry Charcoal	Shale Granite	Shale Mocha	Drift Pewter			
					Mint Granite	Mint Java	
Drift Slate	Drift Java	Gauntlet Charcoal	Gauntlet Java	Saddle Charcoal	Nature Collection		
	New York	The second s			Paints		
					They in	This	
Saddle Java	Sienna Charcoal	Blush Charcoal	Blush Java	Suede Charcoal	The second state		
					Tensile	Forge	

Shadow Pewter

Shadow Charcoal

Evergreen Java

44



Glacier

Dove



Olive



Divinity



Mink Gray



Midnight**



Crème







Onyx



Sandstone



Aqua



Oyster White Java





Dove Pewter



Willow Java



Olive Pewter





Sandstone Slate



Dove Slate



Aqua Granite



Olive Mocha



Glacier Java



Pebble Pewter



Dove Java



Aqua Java



Divinity Java

Pebble Java



Mink Gray Granite



Bleu Java

Finish Techniques

The Finish Techniques may not be displayed in wood species on these pages.









Heirloom

Vintage

Antique

Olde World

45

Finish Techniques











Younique

Vintage

Time Worn Appearance

- Rub Through
- Glaze Required for Maple, Character Maple, Oak and Hickory
- Available on Stains and Stains with Glazes on Cherry and Character Cherry

Heirloom

Family Heritage

- Burnishing
- Small Dents
- Worm Holes
- Glaze Required for Maple, Character Maple, Oak and Hickory
- Available on Stains and Stains with Glazes on Cherry and Character Cherry

Antique

Aged With Care

- Burnishing
- Rub Through
- Small Dents
- Worm Holes
- Glaze Required for Maple, Character Maple, Oak and Hickory
- Available on Stains and Stains with Glazes on Cherry and Character Cherry

Olde World Artisan Finish

- Burnishing
- Rub Through
- Worm Holes
- Dry Brush Glazing
- Carved Edges



Hint of Brush Stroke

- Hand applied glaze in a subtle brush stroke overlaying the paint providing a depth to the finish not seen with standard glazing
- Available on Maple



- Rasping
- Glaze Required for Maple, Character Maple, Oak and Hickory
- Available on Stains and Stains with Glazes on Cherry and Character Cherry
- Brush glaze color is Fawn, a very light tan color
- Available on Bright White, Crème, Divinity, Glacier, Oyster White, Pebble, and Sandstone Paints on Maple
- Not available with any other glaze or Finish Technique





Discover Your Color Inspiration

ColorInspire offers a broad selection of colors from the extensive paint programs of Sherwin Williams and Benjamin Moore. Wellborn Cabinet, Inc. also offers glazing and finish technique options for even more uniqueness. We invite you to be yourself, be creative and be inspired.







Medium Density Fiberboard (MDF) Door Collection





Alto Divinity SDF Standard MDF

Belmont Crème SDF Option MDF



Belmont Dove Pewter CDF Standard MDF



Bishop Willow SDF Standard MDF



Bishop Pebble CDF Option MDF





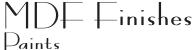
Trestle Sandstone

Mint CDF Option MDF

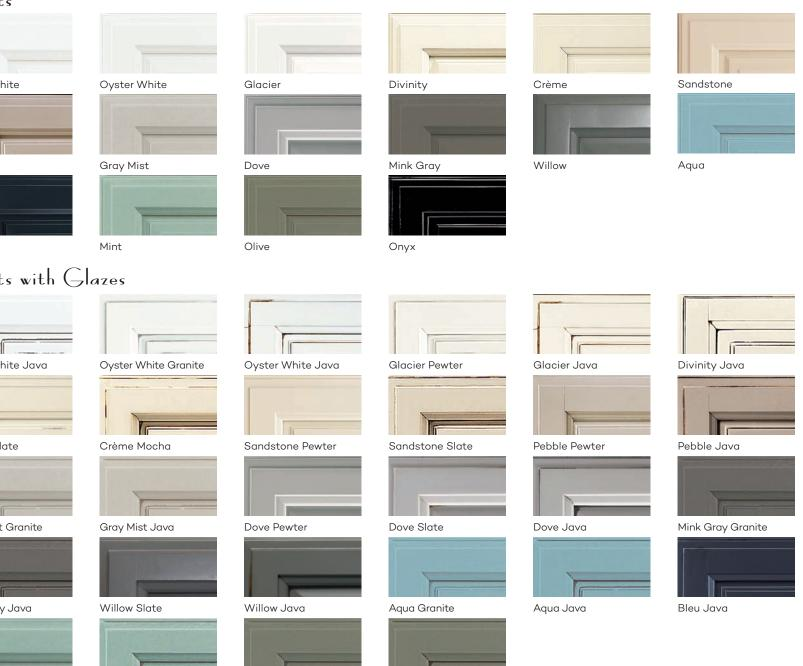
Pebble

Bleu


SDF Standard MDF







Paints with Glazes







Camden Arch Glacier SDF Standard MDF

Camden Arch Sandstone CDF Option MDF



Camden Square Glacier Java SDF Standard MDF



Camden Square Dove Slate CDF Option MDF



Hancock Willow SDF Standard MDF



Hancock Dove CDF Option MDF



Hartford Pebble Java SDF Option MDF



Hartford Glacier CDF Standard MDF



Lido Dove SDF Standard MDF



Saybrook Gray Mist SDF Standard MDF





Medium Density Fiberboard (MDF) Door Collection



MDF is an acronym that stands for Medium Density Fiberboard. It is an engineered wood product made by breaking down wood and forming panels by applying high temperature, adhesives and pressure. MDF is a high quality option for painted cabinetry. MDF has very consistent surface properties which means paint will lay smoothly and create a great bond on flat surfaces without the characteristic properties that can show when natural woodgrains receive paint. MDF also has strong dimensional stability which makes it less susceptible to climate, coastal, or other atmospheric changes. Wellborn makes all MDF door styles from Super-Refined MDF2 to provide better quality from the start for your beautiful painted cabinetry.

Trestle Divinity Java **CDF** Option MDF

Wellborn offers a variety of paints for you to choose from to add style to your Medium Density Fiberboard door

Decorative Laminate Veneer Door Collections

Our Decorative Laminate Veneer doors include the Brilliant and Regal Door Collections.

Brilliant Door Collection







Midtown Vertical Dusk SDF Standard

Soho Horizontal Olivá HGDF Standard



Solid Colors

Acrylic



High Gloss Matte Super White t



Matte Ebony † Acrylic

High Gloss Gold †

Acrylic

Dusk 🔶

Horizontal

Acrylic Specialty Colors



High Gloss Stardust ++ Acrylic



High Gloss Melamine



High Gloss Melamine

Dusk 🔶

Vertical





Standard



Matching Edge

Options



♦ Available on these colors

Our Designer Laminate Colors include both Solid and Specialty Colors. † Door style will be Midtown

Matte Stone †

Acrylic





High Gloss Ebony t

High Gloss Poppy Red t



High Gloss

Moonlight ++ Acrylic






Bronzed Leather + High Gloss Melamine



Sepia High Gloss Melamine Horizontal



Olivá High Gloss Melamine Horizontal



Sepia High Gloss Melamine Vertical



High Gloss Cinder t Acrylic

Olivá High Gloss Melamine Vertical

Drawer Front Options: SDF = Slab Drawer Front HGDF = Horizontal Grain Drawer Front

Regal Door Collection

Our Regal Door Collection includes both Heavy Textured and Embossed Melamine Colors.





Bel-Air Horizontal Cinder Alder HGDF Standard

Heavy Textured Melamine Colors



Snow Oak Horizontal

Vertical

Husk Alder

SDF Standard



Barnwood Oak Horizontal



Putty Oak Horizontal



Bark Maple Horizontal



Snow Oak Vertical



Barnwood Oak Vertical



Putty Oak Vertical



Bark Maple Vertical



Smoke Oak Horizontal



Caviar Oak Horizontal



Morristown Shaker Platinum Alder SDF Standard

Cotton Pine

Horizontal

Zinc Oak

Horizontal



Morristown Shaker Putty Oak CDF Option



Cotton Pine Vertical



Zinc Oak Vertical



Smoke Oak Vertical



Caviar Oak Vertical

Embossed Melamine Colors



Tusk Alder Horizontal



Platinum Alder Horizontal

Cinder Alder

Horizontal



Sorrel Alder Horizontal



Chicory Alder* Horizontal



Vertical

Vertical

52



Tusk Alder

Vertical

Vertical

Vertical



Platinum Alder



Cinder Alder



Sorrel Alder



Chicory Alder*



Biscotti Cherry Horizontal



Husk Alder Horizontal



Terra Oak Horizontal



Smokey Walnut Horizontal

Drawer Front Options: SDF = Slab Drawer Front CDF = Classic Drawer Front HGDF = Horizontal Grain Drawer Front



Biscotti Cherry Vertical



Husk Alder Vertical



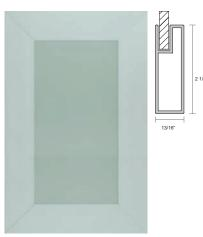
Terra Oak Vertical



Smokey Walnut Vertical







Aurora

Marsala

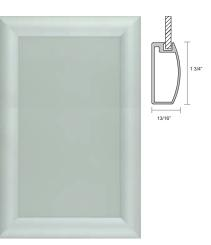
Sterling

54

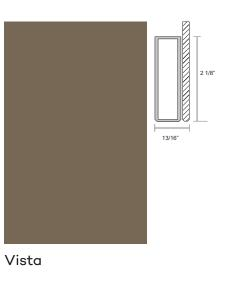
you to create boundless cabinetry styles. Serenity and Vista profiles are exclusively available with Mirror or tempered Backpainted Glass, creating stunning cabinetry that will intrigue everyone.

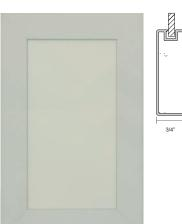
These metal door frames can be combined with many of the insert options available, allowing

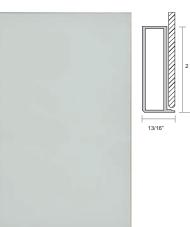
Fresno



Riviera









Naples

Our metal doors in dazzling colors provide the perfect palette for creating a beautiful accent in any room.









Writeable and Magnetic tempered Backpainted Glass inserts for metal doors add a new level of functionality to this beautiful cabinetry style. All Backpainted Glass Insert colors are available for both writeable and magnetic inserts.



Profile Finishes



Brushed Black Chrome

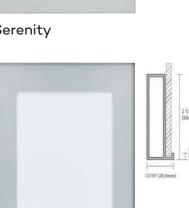
Onyx

Specialty Anodized

Arctic Silver



Serenity



Black Gloss

Specialty Anodized







Create your own distinctly glamorous kitchen or bath cabinetry when you combine our beautiful tempered Backpainted Glass inserts and metal doors.



Mineral Gloss



Mineral Matte







Arctic Silver Gloss



Bronze Gloss



Blush Matte



Arctic Silver Matte



Bronze Matte



Writeable and Magnetic Backpainted Glass





create stunningly beautiful cabinetry.





Platinum Ice Acrylic

Clea

Grey Clear

Bronze Clear





Bronze Reflective

Low-Iron Clear

Mirror

Reeded





Low-Iron Satin







Grey Thunder Buffalo

Antique Brown Walrus

Gform Architectural Resin Insert Options

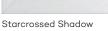


Fossil Leaf



Thatch

Swept Silver



your own.

Quattro Carbon


Architectural Resin inserts allow you to choose the perfect detail for your cabinetry, creating style that is uniquely

Wisp Silver



Mari Seamless





Struck Pure

Linea Ivory

Weld Silver











Kathali Greys





Ensign





Brushed Stainless Laminate









Nothing says luxury and authority like leather. Combining dECOLeather[®] inserts with metal doors creates a decidedly distinctive cabinetry selection.



Coal Buffalo





Decorative Glass Doors

Baroque

Gothic











Nouveau













Clear Seedy 1. Clear Water Reedec

Decorative Glass





Arts & Crafts

Deco

Tudor

58

Chalet

Manor

Chateau

Mission

Colonial









Craftsman













Traditional



Villa















Chalet



















Wire Mesh





Decorative Doors, Glass, Metal and Wood










Need more detergent





Decorative Doors, Glass, Metal and Wood









- A. Reeded Glass
- B. Mocha Matte Writeable/Magnetic Backpainted Glass
 C. Mirror Glass
- D. Top to Bottom: Thatch Architectural Resin, Satin Glass, White Matte Insert
- E. Satin GlassF. Clear Water Decorative GlassG. Satin Glass
- H. White Matte Writeable/Magnetic Backpainted Glass
 I. Satin Glass
- J. Satin Glass with Wire Mesh K. Mirror Glass



HAN AND

Handcrafted Quality

Aspire Cabinetry is full access frameless cabinetry and by design inevitably offers more storage space which is one of the main contributing factors to its growing popularity, along with the sleek, clean minimalistic design that it reflects. With an innovative and leading edge door style selection, designs can be created from a traditional to transitional and contemporary appeal. Also, Aspire includes the time-tested craftsmanship that has made our cabinetry's quality stand out from the rest. The quality work of loyal employees who care has been passed down from generation to generation.

1111


WELLBORN

In the Aspire Wood Door Collection, we hand select the finest hardwoods and personally make the door for your kitchen. Hand sanding of the doors and drawers, along with hand rubbed finishes, combined with today's technology, provide a quality product for your home.

The Medium Density Fiberboard Door Collection provides a door material that is perfect for paints. And with all the beautiful paint selections, there is bound to be one just perfect for your home. Wellborn makes all MDF door styles from Super-Refined MDF2 to provide better quality from the start for your beautiful painted cabinetry.

The Decorative Laminate Veneer Door Collection is filled with many color choices in door materials of Embossed Melamine, Heavy Textured Melamine, Acrylics, Matte and High Gloss Laminates, Metal and more, making Aspire a great value in the marketplace today. Our doors have 1mm edge banding and the materials are thermofused for the highest quality.















Wellborn's Smart Design offering includes a vast selection of interior accessories providing storage for every cabinet from the corner bases, under sinks, pots and pans and limitless flatware options. The touch to lift, light, open and close technology moves items with ease right where you need them. And we don't stop there — the You Draw It program lets you create your own personalized space. Function, Efficiency and Comfort... all are a must have in your dream kitchen and bath.











- A. Puck Lighting
 B. Touch to Light Wall Top Hinge Cabinet
 C. Deep Drawer Storage Box Components
 D. Easy Access Dynamic Shelving
 E. Puck Lighting









- F. Hide a Mixer Full Height Door Cabinet
 G. Metal Sliding Shelf
 H. Base Blind Corner Cabinet with Superior Corner Pullout
 I. Wastebasket Base Cabinet
 J. Deluxe Under Sink Caddy Pullout
 K. Easy Access Dynamic Shelving

Details Add Function
























Details Add Function



Details Add Function











- A. You Draw It Microwave Cabinet
 B. Base Cutlery Pullout Cabinet
 C. You Draw It Microwave Cabinet with Superior Metal Sliding Shelves
 D. Hidden Drawer with Superior Organizers
 E. You Draw It Utility Cabinet
 F. You Draw It Microwave Cabinet with Touch to Open Wall Double Vertical Hinge Cabinet
 G. Superior Flatware Organizer with Shallow Drawer Components
 H. Superior U-Drawer
 I. Superior Knife Holder
 J. Deluxe Under Sink Caddy Pullout
 K. Base Spice Rack Cabinet
 L. Wastebasket Base Cabinet
 M. Superior Deep Drawer with Spice Organizer
 N. Base Cutlery Pullout Cabinet
 O. Utility Cabinet with Pullout Pantry
 P. Wastebasket Base Cabinet
 Q. Island

- Q. Island




Details Add Function






Mouldings and Embellishments




Treating the floor is another area of focus for full access design. With options like off the floor hanging wall cabinets to sleek aluminum legs, the design options just keep expanding.





Smart Design

Touch to Lift, Touch to Light, Touch to Open, Touch to Close



Illuminate Your Space












Illuminate Your Space





From concept to creation, customize your dream room with our "You Draw It" program. Talk to your designer about personalizing your kitchen today.







- A. Inverted Utility Cabinet with Superior Swingout
 B. You Draw It Cabinet with Hidden Lift Storage
 C. Island with Chunky Shaker Table Legs
 D. Refrigerator Door Panels
 E. Butler's Pantry with Pullouts, Sliding Shelves, 3 Drawer Base, Floating Shelves and Assorted Accessories
 F. Finished Interior on Modified Opening Height Utility

- G. Appliance CutoutsH. Pullout Pantry with Full Height DoorI. Custom Cubbies with Puck Lights







Wood Door Collection Standard Cabinet Construction

³⁄₄" top panel is natural maple laminated furniture board. Front edge has coordinated edge banding to reflect exterior front finish

A

В

(C

D

3⁄4" bottom panel is natural maple laminated furniture board. Front edge has coordinated edge banding to reflect exterior front finish

Natural maple laminated cabinet interior (interior color options are available)

³/₄" end panel is natural maple laminated furniture board. Front edge has coordinated edge banding to reflect exterior front finish (panel options are available)



Medium Density Fiberboard (MDF) Door Collection Standard Cabinet Construction

³⁄₄" top panel is natural maple laminated (A)furniture board. Front edge has coordinated edge banding to reflect exterior front finish

(B)

(D)

¾" bottom panel is natural maple laminated furniture board. Front edge has coordinated edge banding to reflect exterior front finish

Natural maple laminated cabinet interior (interior color options are available)

³/₄" end panel in natural maple laminated furniture board. Front edge has coordinated edge banding to reflect exterior front finish (panel options are available)



¾" full depth adjustable shelves are natural maple laminated furniture board (interior color options are available)

6-way adjustable concealed soft close hinges

³⁄₄" x 4" front rail composed of laminated furniture board. Front edge has coordinated edge banding to reflect exterior front finish

³/₄" x 4" stretcher rail composed of laminated furniture board

5/8" solid hardwood drawer sides (drawer options are available). Full extension undermount drawer slides featuring Soft Close

 $\frac{3}{4}$ " x 4" unfinished furniture board toe kick (matching base toe space cover available)

APC-All Plywood Construction

Plywood is ¾" thick.

(E

G

H

(J

- Cabinet interior and exterior is natural maple standard
 - Specify finished ends for all exposed ends
 - All end panels will be vertical grain
- Cabinet will have coordinated front edge banded to reflect exterior (front) finish









E

3⁄4" full depth adjustable shelves are natural maple laminated furniture board (interior color options are available)

6-way adjustable concealed soft close hinges



³/₄" x 4" front rail composed of laminated furniture board. Front edge has coordinated edge banding to reflect exterior front finish



³/₄" x 4" stretcher rail composed of laminated furniture board

5/8" solid hardwood drawer sides (drawer options are available). Full extension undermount drawer slides featuring Soft Close

 $\frac{3}{4}$ " x 4" unfinished furniture board toe kick (matching base toe space cover available)

APC-All Plywood Construction

Plywood is ¾" thick.

- Cabinet interior and exterior is natural maple standard
 - Specify finished ends for all exposed ends
 - All end panels will be vertical grain
- Cabinet will have coordinated front edge banded to reflect exterior (front) finish

Brilliant Door Collection Standard Cabinet Construction

- ³⁄₄" top panel is white laminated furniture board. A Front edge has coordinated edge banding to reflect exterior front finish
- ³/₄" bottom panel is white laminated furniture В board. Front edge has coordinated edge banding to reflect exterior front finish
- White laminated cabinet interior (interior (C)options are available)
- ³/₄" end panel is white laminated furniture (D)board. Front edge has coordinated edge banding to reflect exterior front finish (panel options are available)



Regal Door Collection Standard Cabinet Construction




furniture board. Front edge has coordinated edge banding to reflect exterior front finish ³/₄" bottom panel is natural maple laminated

furniture board. Front edge has coordinated edge banding to reflect exterior front finish

Natural maple laminated cabinet interior (interior options are available)

³/₄" end panel is natural maple laminated furniture board. Front edge has coordinated edge banding to reflect exterior front finish (panel options are available)



- ³/₄" full depth adjustable shelves are white laminated furniture board (interior color options are available)
- 6-way adjustable concealed soft close hinges
- $\frac{3}{4}$ " x 4" front rail composed of laminated furniture board. Front edge has coordinated edge banding to reflect exterior front finish
- ³⁄₄" x 4" stretcher rail composed of laminated furniture board
- Deluxe Metal Drawer (drawer options are available). Full extension undermount drawer slides featuring Soft Close
- ³/₄" x 4" unfinished furniture board toe kick (matching base toe space cover available)




APC-All Plywood Construction

Plywood is ¾" thick.

E

G

- Cabinet interior and exterior is white standard
 - Specify finished ends for all exposed ends
 - All end panels will be vertical grain
- Cabinet will have coordinated front edge banded to reflect exterior (front) finish







³⁄₄" top panel is natural maple laminated



³/₄" full depth adjustable shelves are natural maple laminated furniture board (interior color options are available)

6-way adjustable concealed soft close hinges

3⁄4" x 4" front rail composed of laminated furniture board. Front edge has coordinated edge banding to reflect exterior front finish

³⁄₄" x 4" stretcher rail composed of laminated furniture board

5%" solid hardwood drawer sides (drawer options are available). Full extension undermount drawer slides featuring Soft Close

³/₄" x 4" unfinished furniture board toe kick (matching base toe space cover available)



APC-All Plywood Construction

Plywood is ¾" thick.

- Cabinet interior and exterior is natural maple standard
 - Specify finished ends for all exposed ends
 - All end panels will be vertical grain
- Cabinet will have coordinated front edge banded to reflect exterior (front) finish

Wood and MDF Door Collections

All Wood & MDF cabinets come standard with natural maple laminate interior.

Edge banding coordinates with door fronts.



All Wood & MDF cabinets come standard with natural maple laminate end panels. (Exposed ends must be specified to receive finished matching end.)

Finished Matching End Option

All Brilliant cabinets come

end panels. (Exposed ends

Finished Matching End

All Regal cabinets come

laminate end panels.

matching end.)

Option

(Exposed ends must be

Finished Matching End

standard with natural maple

specified to receive finished

Option

must be specified to receive finished matching end.)

standard with white laminate



Wellborn stays abreast of the latest innovations in cabinetry design enabling us to offer you superior cabinetry construction. All of our cabinets are built from quality materials and crafted by people who care.



soft close features, for that ever so quiet close.



Taking a contemporary kitchen to another level is the Push and Touch to Open technology. By eliminating the visible door opening hardware, stunning invisible kitchens retain clean lines, pure and uncluttered for a minimalist look.



Brilliant Door Collection

All Brilliant cabinets come standard with white laminate interior.

Edge banding coordinates with door fronts.



Regal Door Collection

All Regal cabinets come standard with natural maple laminate interior.

Edge banding coordinates with door fronts.



Aspire Quality Construction Brings Beauty to Any Home or Office

All doors have fully concealed Euro cup hinges with a six-way adjustability. These door hinges include self-closing integrated



Beautiful matching cabinetry interiors further accentuate the modern look that makes Aspire Cabinetry so desirable.



The drawer guide systems feature full extension and soft close systems that close with just a slight touch.

Cabinet Interiors

Drawers

Door Material	Standard	Interior Options		Standard
Wood Door Collection	Natural Maple Laminate	White Laminate	Gray Laminate	5/8" Solid Wood Dovetail with Full Extension Soft Close Slides
Medium Density Fiberboard Door Collection	Natural Maple Laminate	White Laminate	Gray Laminate	5/8" Solid Wood Dovetail with Full Extension Soft Close Slides
Brilliant Door Collection	White Laminate	Natural Maple Laminate	Gray Laminate	Deluxe Metal Drawer with Full Extension Soft Close Slides*
Regal Door Collection	Natural Maple Laminate	White Laminate	e Gray Laminate	5/8" Solid Wood Dovetail with Full Extension Soft Close Slides

Cabinet interior chosen will determine the color of standard exterior end panels and metal drawer box bottom and back. Order Finished Matching Ends for all exposed ends.

(Natural Maple, White or Gray).

Drawer Options



Deluxe Metal Drawer with Full Extension Soft Close Slides*



Superior Metal Drawer with Full Extension Soft Close Slides*



Deluxe Metal Drawer with Full Extension Soft Close Slides*



Superior Metal Drawer with Full Extension Soft Close Slides*



⁵/8" Solid Wood Dovetail with Full Extension Soft Close Slides



Superior Metal Drawer with Full Extension Soft Close Slides*



Deluxe Metal Drawer with Full Extension Soft Close Slides*



Superior Metal Drawer with Full Extension Soft Close Slides*

*Metal drawer box side is gray. Metal drawer bottom and back will match cabinet interior color chosen

Drawer Types

Wood Drawer



- 5/8" solid hardwood drawer sides
- Natural Maple finish
- Laminated plywood drawer bottom
- Dovetail construction
- Full extension soft close undermount drawer slides





- Contoured double walled gray metal drawer box
- Drawer bottom and back will be 5/8" melamine
- Drawer bottom and back matches the chosen interior color
- Full extension soft close undermount drawer slides

Superior Metal Drawer



- Straight 1/2" thick gray metal drawer box
- Drawer bottom and back will be 5/8" melamine
- Drawer bottom and back matches the chosen interior color
- Full extension soft close undermount drawer slides





For the Brilliant Door Collection, door styles, all base, vanity/office and tall cabinets with drawers are available with ⁵/₈" solid hardwood dovetail drawer sides and Full Extension Undermount Drawer Slides featuring soft close. This option changes all the drawers and sliding shelves within the cabinet.



This option changes all the drawers and sliding shelves within the cabinet to a double wall gray metal sided drawer box. The drawer box back and bottom will match the chosen interior color.



and sliding shelves within the cabinet to a ¹/₂" thick straight sided gray metal drawer box. The drawer box back and bottom will match the chosen interior color

The Beauty Of Door Materials

Wellborn Cabinet, Inc. offers a large range of beautiful cabinetry materials that includes Wood, Medium Density Fiberboard, Decorative Laminate Veneer and Metal. The unique beauty of natural hardwood, laminates and metal define and enhance the beauty of your cabinetry.



Cherru

Cherry is synonymous with luxurious cabinets. The rich red highlights give the wood a distinctive appearance. Cherry will occasionally have tiny pin knots, pitch pockets and very small, dark streaks of gum. These features have fascinated woodworkers for centuries.



Character Cherry Character Cherry's unique characteristics are emphasized by randomly occurring various sized knots, pin knots, pitch pockets and small streaks of gum. Cluster knots and open knots could also



Maple is widely used in the cabinetry industry. This used for cabinets and floors.



Character Maple

Character Maple's unique characteristics are brought out by randomly occurring, variously sized knots, pin holes, worm holes and tracks, gum and bark pockets, sugar tracks, heartwood and mineral streaks. Cluster knots and open knots could also be a feature. The amount of character marks will vary from each piece of wood making each kitchen unique.



reduces the widths of cathedrals in Oak.



Hickory heavy, hard, strong and stiff-producing durable cabinetry. Hickory is for homeowners desiring dramatic wood characteristics.



Using high pressure and temperatures, MDF is formed by combining wood fibers with a wax resin binder to form panels. It is made of wood veneer. It is much more dense than normal particle board. This is a durable and tough wood product, commonly used in the construction industry.

This option changes all the drawers

be a feature. The amount of character will vary from each door making each kitchen unique.

wood species features a straight grain with several distinctive characteristics. These include unique figures such as bird's-eye, fiddle back, mineral streaks and curly grain patterns. Finely textured with a natural luster, this creamy-white to light reddish-brown wood is often

Authentic American red Oaks are open-pored and have grain patterns. Wellborn's manufacturing technology presents Oak with straighter grains than most cabinet lines, and our process minimizes the wide grains and

Hickory has distinctive contrasting colors from light to dark and strong grain characteristics. The texture of Hickory is open grained. Hickories by nature are

Decorative aminate Veneers

Decorative Laminate Veneers have an MDF particle core and are composed of the different laminates and melamines listed below. creating a strong material.



Matte aminate

Matte Laminate melamines have a super-matte finish with a silky smooth touch.



High Gloss Laminate

High Gloss laminates are created by laminating decorative paper to a MDF core then applying a high gloss finish to the outer panel and a matte finish to the inside panel.



High Gloss Acrylic Laminate

High Gloss Acrylic laminates are pressed onto a high quality super-refined engineered MDF core with PUR glue. The high gloss acrylic has a mirror-like reflective surface.



Embossed Melamine

Embossed Melamine is a Thermally Fused Laminated or High Pressure Laminated surface with dual-sided textured grain. Embossed Melamine is a high-impact surface.



Heavy Textured Melamine

Heavy Textured Melamine is a deeply embossed thermo-structured surface that showcases a wood's natural ridges, which are accentuated by deep furrows that add texture to the laminated surface.



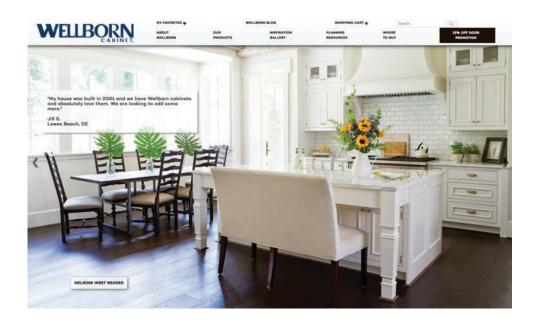
Aluminum

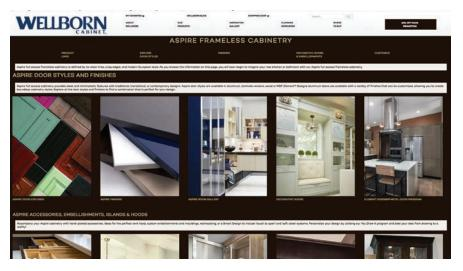
Aluminum is characteristically lightweight and has high reflectivity, enhancing the illumination in your home.





We invite you to visit our website at www.wellborn.com to discover all the ways that Wellborn Cabinet, Inc. can help you design cabinetry for everyday living in every room of your home.





Aspire Frameless Cabinetry

Aspire frameless cabinetry is defined by its sleek, clean minimalistic lines and crisp edges. Wellborn's full access cabinetry offers more storage space for all your possessions.

Visit www.wellborn.com/ASPIRE

Social Media and Apps

Find us on your favorite social media sites.



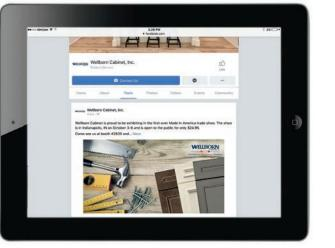
Find your perfect style with one of our apps now available on your phone or tablet.

Just search for "Wellborn Cabinet" in your app store.

Contributors

Creative Cabinets and Design Caine and Company Mosaic Tile Company Atlas Moran Construction Lumbermens Inc. Pankow Construction





OUR COMMITMENT TO THE ENVIRONMENT



It is Wellborn Cabinet, Inc.'s corporate-wide goal to fully incorporate leading environmental practices, policies, and standards throughout our enterprise — from our suppliers through final delivery to our customers. Our environmental responsibility extends to selecting, educating, and embracing suppliers based on their commitment to similar environmental practices, including the use of sustainable or recycled raw materials as well as low emission products.

Green Choice is About Taking Action

Environmental stewardship has been part of Wellborn's culture since its beginning. This has been proven through decades of actions, investments, and practices. The Green Choice program ensures that you are purchasing a brand of cabinets from a company that takes conscious steps to protect and minimize the overall impact on our environment. At Wellborn, we have recycling programs that utilize wood waste to generate power and steam and continue to lower VOC emissions through technology. We partner with our suppliers to improve their environmental programs. You will find the KCMA environmental stewardship program seal proudly displayed on our cabinetry. We also partake in certification programs, which guarantees that our manufacturing process reduces the effects on the environment.

Wellborn continuously searches for new technologies and processes to improve our sustainability practices. We will continue to partner with our suppliers and industry associations in a joint effort to embrace the changes necessary and ensure that we all have a healthier environment. Wellborn's demonstrated commitment to environmental stewardship offers you the assurance that the cabinets you buy are the Green Choice for generations of family and the environment.

KCMA Environmental Stewardship Program Certification

Wellborn endorses the industry-wide efforts and commitment of the KCMA organization and its Environmental Stewardship Program (ESP). The ESP certification program establishes a standard, measurable benchmark for environmental performance. This certification validates our performance to adhere to high standards for air quality, product resource management, process resource management, environmental stewardship, and community relations. You will find the KCMA Environmental Stewardship Program seal proudly displayed on our cabinetry. The ESP program provides the only standards for manufacturers in the Kitchen & Bath cabinet industry that truly defines and measures the holistic environmental performance of a manufacturing enterprise - not just its finished cabinets.

The KCMA's Environmental Stewardship Program has been named as the benchmark for cabinets by the National Association of Home Builder's ANSI-approved Green Building Standard™.

Points toward ESP certification are awarded based on compliance in the following categories:

Air Quality Product Resource Management Process Resource Management

Wellborn Cabinet, Inc. along with our affiliate operations, are fully certified under this program. In looking to the future, Wellborn Cabinet, Inc. has committed to recertify annually as the program adopts new industry standards and practice.



With the Eco-Certified Composite (ECC) Sustainability Standard, you can be assured that Wellborn's composite wood panels are among the greenest products available for architectural, construction and consumer products.

The ECC certification delivers verifiable evidence of greenness, demonstrating compliance in three of five categories including carbon footprint, local and renewable resources, recycled/recovered content, sustainability, and wood sourcing through a recognized standard.



Wellborn's Environmental Belief Statement

Environmental Stewardship Community Relations

Eco-Certified Composite Sustainability Standard







Distributed by:



nal Associatio ome Builders



38669 Hwy. 77 | Ashland, Alabama 36251 (256) 354-7151 | Fax (256) 354-7022 wellborn.com





Due to the limitations of photography and the lithographic printing process the door materials shown in this brochure may not accurately depict those offered by Wellborn Cabinet, Inc. See your local Wellborn Dealer for actual sample color selections. Decorative hardware shown is optional.

B1008PK10 Copyright © June 2017, Revised January 2020